Education Outcomes and the Role of the Local Education Board Overview and Scrutiny 19th February 2019



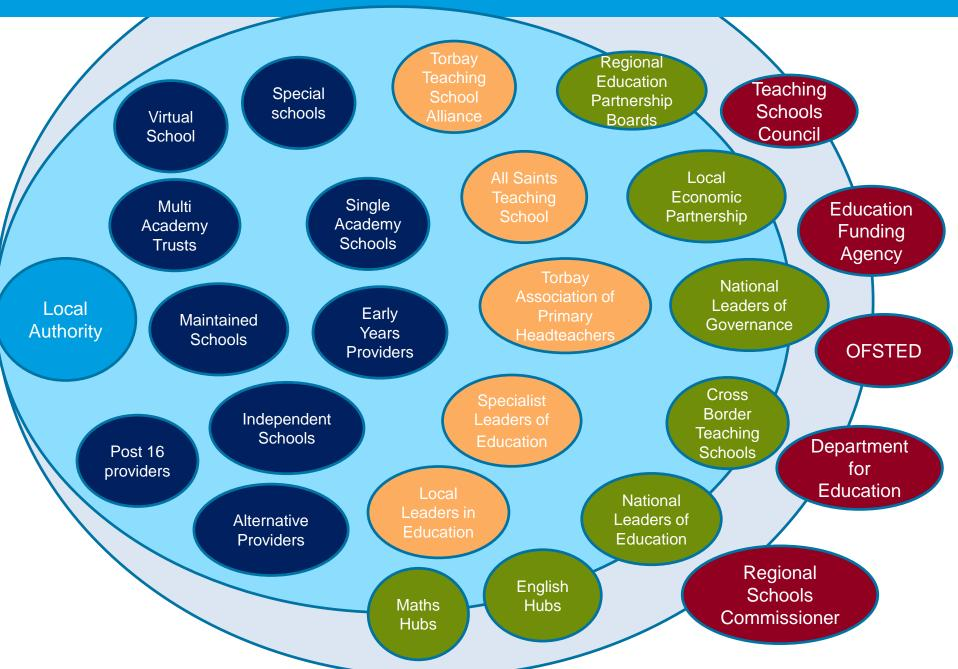


Scrutiny Questions

- What is the role of the Local Education Board in Torbay?
- What has been achieved to date?
- What are its milestones for the coming 18 months?
- How are we linking schools with businesses in Torbay?
- How are we ensuring that young people are achieving the best they can?



Current Education Landscape



Purpose and Function of the Local Education Board

The purpose of the **TORBAY Education Board** is to improve educational outcomes in all schools by bringing key parts of the school improvement system together to identify good practice and address issues. The board will provide a coordinated approach to improving education outcomes within a diverse education system and be the vehicle for the delivery of the Torbay Education Strategy 2016-2020.

- Open and professional engagement between local schools, academies and academy sponsors, and with local government and the agencies of national government
- Enabling cultures for partnerships and alliances as the building blocks of a self-improving system
- Early support, challenge and intervention for all schools and academies to address causes of underperformance minimising the risk of formal failure
- Quick turnarounds for any school or academy that does become inadequate
- A coordinated approach to ensuring high quality outcomes for our most vulnerable children and young people
- Long term stability within the education sector supporting strong, sustainable schools for the future

Purpose and Function of the Local Education Board

Specifically, the Board will:

- determine the overall strategy for school improvement and promote this to schools;
- identify good practice locally and nationally and use this to celebrate and drive forward priorities
- review the performance data and other outcomes based evidence relating to the progress of schools individually and collectively;
- set school improvement priorities for Torbay as a whole;
- commission, broker and signpost school improvement support;
- encourage and sustain robust professional challenge and support between schools/MATs;
- use intelligence to advise and guide on the future system planning
- ensure that no schools are left out; and
- evaluate the impact of support;
- provide up to date information to the Sub-Regional School Improvement Board.

What has been achieved to date?

- Ensuring that all partners recognise their own role within the system
- Ensuring that all partners recognise the interface across agencies and maximise the opportunities available.
- Agreeing the priority areas of action.
- Supporting the development and writing of the Disadvantage Strategy and associated action plan (to be reviewed at PDDG 4th March 2019).
- Ensured that Torbay's priorities are reflected in the regional and national priorities of groups.
- Reviewing the data for all schools and identifying strengths and areas for development.



What has been achieved to date?

- Brokered support for schools that have required challenge and support.
- Supported the development of the Continual Professional Development offer delivered by the Teaching Schools
- Identified schools to be part of the School Improvement Fund for Maths and Phonics
- Worked with All Saints Teaching School, Ilsham Academy to become an English Hub.
- Set up a sub- group to deal specifically with School Standards



Key Deliverables of the Local Education Board

100% of Children in Good or Outstanding Schools

PRIMARY	SECONDARY
Ofsted Outstanding 4 schools 16% of our primary population attend	Ofsted Ofsted 3 schools 31% of our secondary population attend
Ofsted Good 21 schools 69.3% of our primary population attend	Good schools 6 schools 69% of our secondary population attend
Ofsted Requires Improvement 5 schools 13.6% of our primary population attend	
Special Measures	

1 school 1% of our primary population attend

Ofsted

Early Years Good Level of Development (GLD) Data 2018

LA overall GLD % 2018	National overall GLD % 2018			
70.4% (√ nat 1.1%)	71.5%			

Prime Learning Goals	% of children reaching the expected or exceeding level 2017	% of children reaching the expected or exceeding level 2018
Communication and Languages	80.4%	79.2% (↓ 1.2 %)
Physical Development	85.9%	83.5% (4 2.4%)
Personal, Social and Emotional Development	82.9%	82.0% (↓ 0.9%)
Specific Learning Goals	% of children reaching the expected or exceeding level 2017	% of children reaching the expected or exceeding level 2018
Specific Learning Goals Literacy		
	exceeding level 2017	exceeding level 2018
Literacy	exceeding level 2017 74.7%	exceeding level 2018 71.6% (↓ 3.1%)

1 Phonics 2018

	% achieving expected level in phonics				
	Torbay	National			
All Pupils	86%个	82%个			
Boys	82%	79%			
Girls	90%	86%			
FSM	76%	70%			
Not-FSM	88%	84%			
FSM boys	73%	65%			
Not-FSM boys	84%	81%			
FSM Girls	80%	75%			
Not-FSM girls	92%	88%			
SEN with EHCP	16%	19%			
SEN Support	52%	48%			

% achieving has continued to increase and is now 4% above national
 all groups have improved from 2017 except FSM Girls

FSM boys has improved by 9% and the gap is less than national

KS1 attainment 2018

	Reading		Writing		Mathematics		Science		RWM	
							% achieving		% achieving	
	% ach	nieving	% achieving		% achieving expected		expected		expected	
	expected	standard	expected	standard standard		standard		standard		
										Nationa
	Torbay	National	Torbay	National	Torbay	National	Torbay	National	Torbay	
All Pupils	73%↓	75%↓	68%=	70%个	74%↓	76%个	82% ↑	83%=	63%	65%
Male	67%↓	71%=	60%↓	63% ↑	71%↓	75%个	78%↓	80%个	57%	60%
Female	80%个	80%=	77%个	77%个	77%个	77%个	85% ↑	85%=	71%	71%
FSM	57%↓	60%↓	52%↓	53%	55%↓	61% 个	67%	69% ↑	46%	48%
Not FSM	77%=	78%=	72%个	73%个	78%=	79%个	85%=	85%=	67%	68%
SEN with										
EHCP	6%↓	13%↓	5%个	9%=	10%4	13%↓	16%↓	15%↓	5%	8%
SEN support	31%↓	33%↓	29%个	25%个	34%↓	36%↓	49%↓	46%↓	22%	21%
EAL(other										
than eng)	71%个	73%↓	73%个	69% ↑	73%↓	75%个	76%=	79% ↑	62%	64%

➤ all groups except Females and EAL are lower than national % for reading expected standard

↑ indicates direction of travel from 2017
 Source: SFR 2018 Provisional.
 RWM (NCER provisional)

KS2 attainment overall- 2018

	% achieving expected standard				
	Torbay	National			
All pupils	62%	64%			

	% achieving higher standard				
	Torbay	National			
All pupils	8%	10%			

Ø Torbay is 2% below the national benchmark for expected standard for all pupils

KS2 Reading, writing, mathematics separate attainment

	READING % achieving expected standard		WRITING % achieving expected standard		MATHEMATICS % achieving expected standard		GPS % achieving expected standard	
	Torbay	National	Torbay	National	Torbay	National	Torbay	National
All Pupils	74%	75%	75%=	78%	74%	75%	73%	77%

> Torbay is 3% below national benchmark for writing, 4% below in GPS and 1% below for mathematics at expected standard Source: SFR 2018 provisional

NOTE: Attainment in all of reading, writing and maths (combined) is not directly comparable to previous years because of changes to writing TA frameworks

KS2 Attainment : 2018

	READING %achieving expected standard/Higher standard		Grammar Punctuation and Spelling %achieving expected standard/Higher standard		MATHS %achieving expected standard/Higher standard	
	Torbay National		Torbay	National	Torbay	National
All Pupils(1388)	74% / 26%	75% / 28%	73% / 28%	77% / 34%	74% / 22%	75% / 24%
Male (743)	70% / 22%	71% / 24%	67% / 23%	73% / 30%	73% / 22%	75% / 25%
Female (645)	79% / 30%	79% / 32%	80% / 35%	82% / 39%	76% / 21%	76% / 21%
Disadvantaged (472)	66% /18%	64% / 18%	64% / 15%	67% / 24%	64% / 15%	64% / 14%
Non-Disadvantaged (916)	79%/29%	80%/32%	78%/33%	82%/39%	80%/25%	81%/28%
SEN with EHCP (62)	25%/8%	17%/4%	24%/9%	16%/4%	19%/5%	16%/3%
SEN Support (222)	44%/8%	43%/9%	33%/6%	39%/8%	42%/5%	42%/6%
First Language not English (53)	77%/28%	70%/24%	83%/42%	79%/40%	83%/28%	77%/28%

> Female attainment matches national for Reading and Maths at expected standard

> Disadvantaged pupils matches national for Reading at Higher standard

➢ Source: National/NCER

KS4 Progress : 2018

	Average Attainment 8 score per pupil		% English + Maths who achieved a 9-5 pass		Progress 8 - Average Score	
	Torbay	National	Torbay	orbay National		National
All Pupils(1339)	48.5	46.6	47.9%	43.4%	-0.05	-0.02
Male (701)	46.4	43.9	45.8%	40.1%	-0.22	-0.25
Female (638)	51.0	49.4	50.3%	46.8%	0.14	0.22
Disadvantaged (326)	34.6	36.6	23.0%	4.6%	-0.64	-0.44
Non-Disadvantaged (1013)	53.0	50.3	56.0%	50.2%	0.15	0.14
FSM (315)	34.5	36.8	21.9%	24.9%	-0.65	-0.43
Not-FSM (1024)	52.9	50.1	56.0%	49.9%	0.14	0.13
SEN with EHCP (77)	7.9	13.5	1.3%	5.3%	-1.58	-1.08
SEN Support (209)	40.6 32.1		34.4%	16.5%	-0.28	-0.43
First Language not Eng (59)	56.4	48.0	57.6%	44.5%	0.88	0.49

41.4%

Disadvantaged Strategy

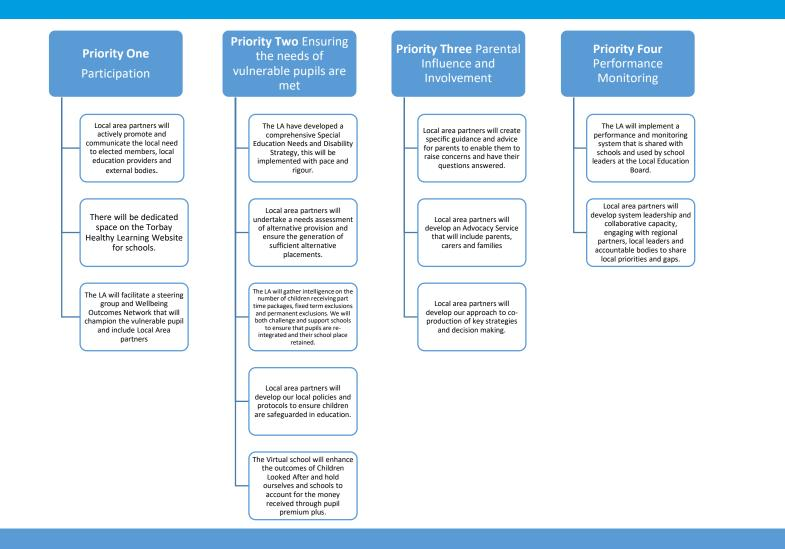
This strategy sets out the context for our approaches to meet the needs of vulnerable learners and significantly close achievement gaps. We aim to ensure there is a high quality range of support, and opportunities, to enable vulnerable learners to become confident individuals, effective communicators, successful and responsive citizens, to remain healthy and to achieve the educational and life outcomes which they deserve.

The strategy also aims to ensure that the full range of services and partners work together more coherently with Early Years and Childcare providers, schools, other educational settings, Public Health, CAMHS and the CCG to maximise the impact of available resources in further raising the attainment and improving the progress of the most vulnerable learners.

As there is much to do, our planned actions are ambitious and challenging. We are determined to pursue them relentlessly and we believe we have the ways to achieve them. As part of our on-going discussions and partnership with headteachers, governors and other stakeholders (Local Area Partners) there is a good level of shared ambition to achieve improvements in the period leading up to 2020.



To Remove the Disadvantage Gap





To Remove the Disadvantage Gap

- Focused Leadership Programme Torbay Challenge
- Conference September/October 2019
- Identification of schools and MATS that have a proven track record
- Identification and brokering of support for schools with a wide disadvantage gap
- Continual Professional Development offer for English and Maths leads
- Transition documentation for children moving within years or between phases




How are we linking schools with businesses in Torbay?


 Secondary and Post 16 Providers have received a half day training that included an input from the Local Enterprise Partnership.

This included:-

- Employment needs of the future
- Skill audit of workforce
- Curriculum information and design
- Opportunities across the LEP
- New qualifications

• GATSBY standards for Careers Information and Guidance





How are we linking schools with businesses in Torbay?

- Jobs Fair and Access to Careers Information and Guidance for Vulnerable Groups
- MADE project for engineering
- STEM days
- Focus Five
- Torbay's Works Programme
- Careers Hub Devon and Somerset
- Individual schools have relationships with businesses.







How are we ensuring children and young people can achieve the best that they can?

Principles of working for the benefit of all children

- Shared vision
- Shared ownership of issues
- Focus on all pupils
- Collective decision
 making
- Sector led support
- Offering quality statutory services

